

Communities:

Let's Get Started!









Communities: Let's Get Started!

Doughnut Economics covers so much that it can feel overwhelming! Use this tool to find ways to get started in putting the ideas into practice with your community.

Use it as a signpost to see things you would like to...

- do straight away
- do in future
- share with others





Community action at all scales



Learning about the ideas and taking action in your life and home



Exploring the ideas with neighbours and taking action locally



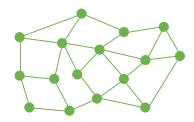


Connecting with people over wider scales to work towards deeper systemic change





Connecting and learning with people in different places & contexts





What's in this tool?

1 What is Doughnut Economics?

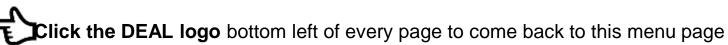
2 How can I learnabout DoughnutEconomics with others?

- 3 How can I introduce the ideas of Doughnut Economics to my community?
- 4 How can we apply the ideas of Doughnut Economics within our community?
- 5 How can I apply the ideas of Doughnut Economics in my own life?
- 6 How can I connect with others locally to create a network for change?

7 How can we take action for deeper systemic change?

- 8 What is the DEAL Community and how can I connect with others globally?
- 9 How can I ask other questions, find out more, or contribute a story?





What is Doughnut Economics?



Let's start by introducing the Doughnut - the idea at the heart of Doughnut Economics - and some tools you can use to learn more about it, including translations in your language.



We have a world in crisis

Financial meltdown



New York, US



Climate breakdown



Sofala, Mozambique



Sydney, Australia

COVID lockdown

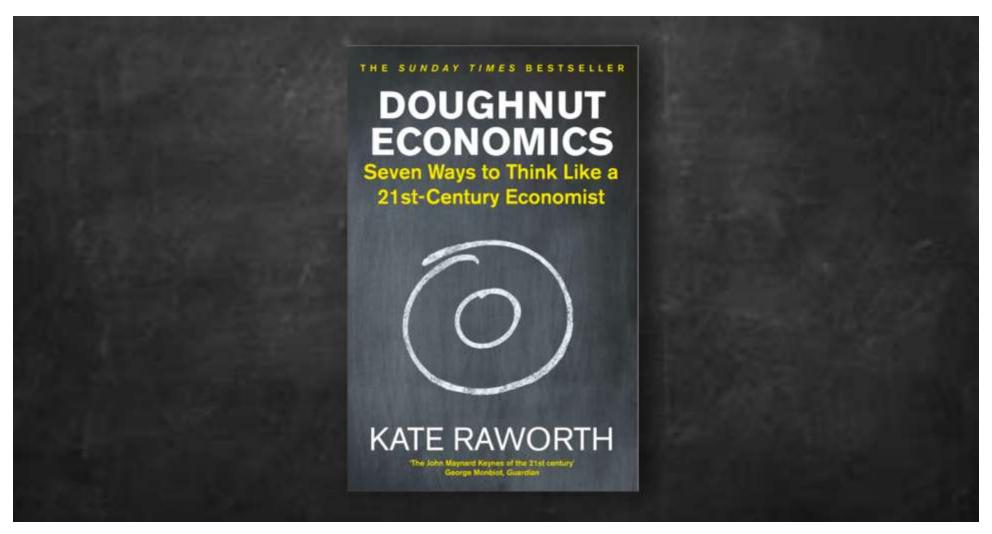


Kuala Lumpur, Malaysia





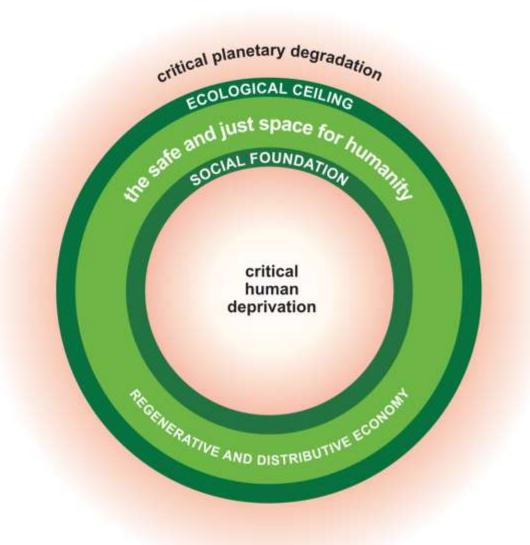
It's time for new economic thinking





Doughnut Economics offers a **goal** for the 21st century:

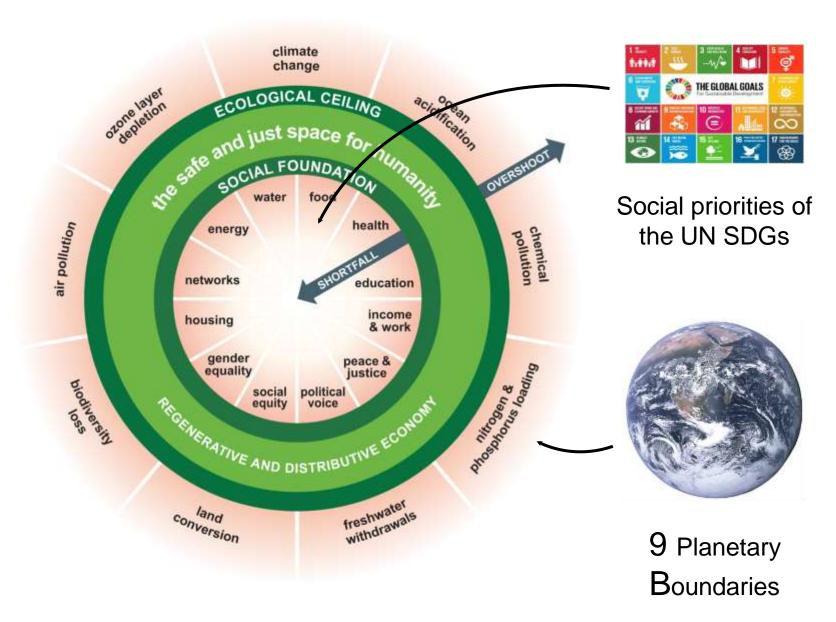
"To meet the needs of all people within the means of the living planet"





A **compass** for human prosperity:

Based on the social priorities of the UN
Sustainable
Development Goals
and the nine
planetary
boundaries of Earth
Systems Science

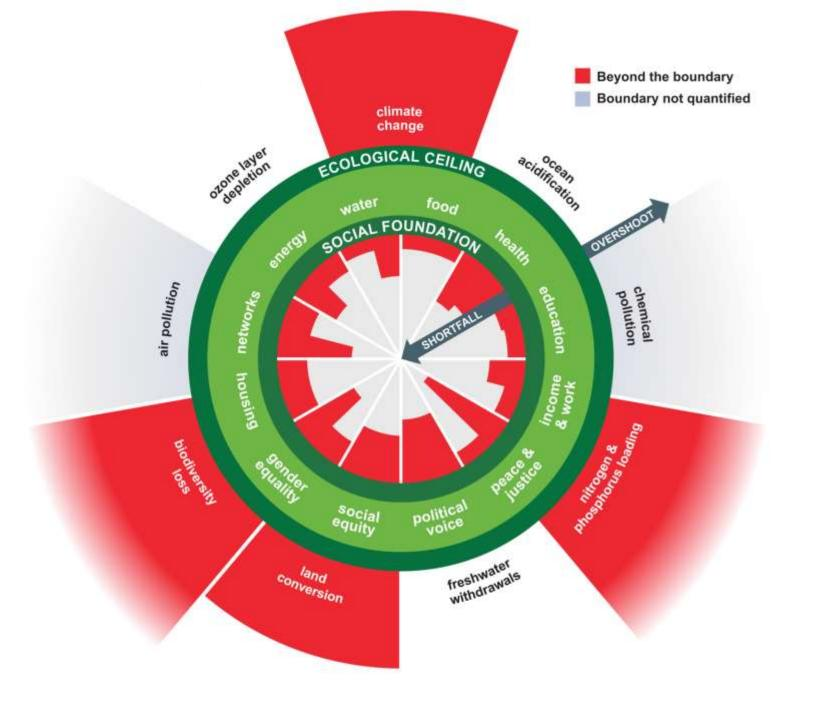




A **mirror** for humanity:

Showing a world perilously out of balance.

So how can we design our economies to come back into the space of the Doughnut?









Download the Doughnut diagrams and Embedded Economy diagrams in your own language so you can share them in presentations, print them as posters, or use them in workshops.





Doughnut Diagrams in 25+ languages

PDF and JPEG formats for printing and use in presentations









Watch Kate Raworth's TED
Talk from 2018 that
introduces the idea of the
Doughnut and invites us to
think again about goal of the
economy: from endless
growth to thriving in balance.





Doughnut Economics TED Talk

Kate Raworth's TED Talk from 2018










Read chapter one of Doughnut Economics that more deeply explores the goal of the economy, the origin of GDP and how we might reimagine the goal to be thriving in balance.





Chapter One of Doughnut Economics

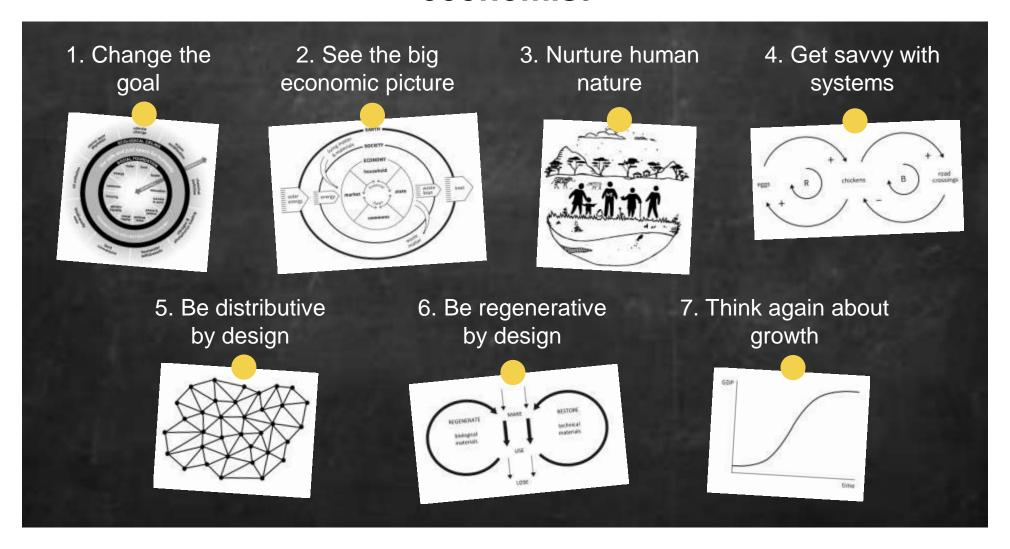
Change the Goal: From GDP to the Doughnut



The following pages introduce the seven ways of Doughnut Economics, with some questions you can reflect on with your community. There are then some tools you can use to explore them in different ways.



Doughnut Economics offers seven ways to think like a 21st century economist











Watch seven short video animations that summarise each of the Seven Ways. You might like to introduce these videos to others and discuss the questions in the previous slides.





Get Animated! Introducing the Seven Ways

Seven short animations to introduce the Seven Ways to Think Like a 21st-Century Economist



3 How can I introduce the ideas of Doughnut Economics to my community?



Here you'll find some activities and workshops you can run, and stories of how other people, groups and organisations have introduced the ideas in their community.









Firstly, please read the principles and guidelines of putting Doughnut Economics into practice, so you can become stewards (like the DEAL Team) to safeguard the integrity of the ideas, to retain their transformative potential.



DEAL's Principles & Guidelines

Putting the ideas of Doughnut Economics into practice with integrity to recognise their full transformative potential









Introduce the Doughnut with the interactive workshop Step into the Doughnut. When we explore the ideas through movement and personal stories, our capacity to engage in their implications increases enormously.





Step into the Doughnut

A simple and accessible way to introduce the Doughnut to any community









Explore the diversity of perspectives within your community with this workshop that asks 'Can humanity can get into the Doughnut by 2050?' and invites us to try other perspectives on for size.





Take a Stand

An activity to explore the diversity of views about whether humanity can get into the Doughnut by 2050



4 How can we apply the ideas of Doughnut Economics to our place?



In this chapter, we'll introduce 'Doughnut Unrolled' and the framework of the four lenses, with some tools you can use and some stories for inspiration about how to apply this to your community.



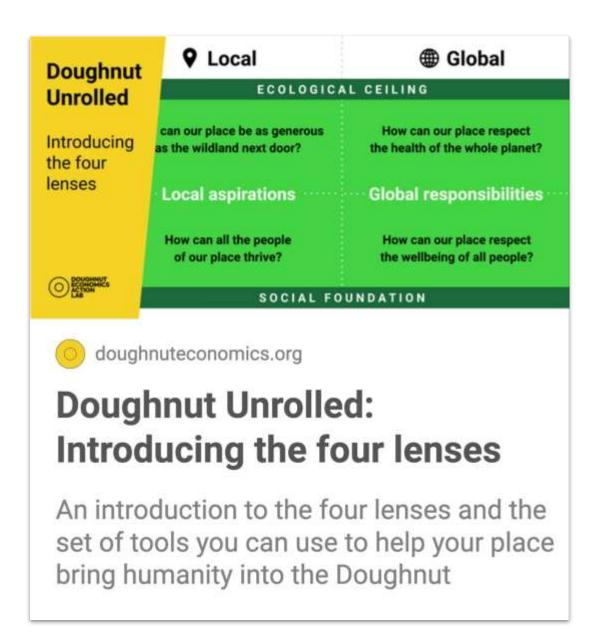


30 minutes





Read the Doughnut **Unrolled** method for applying the Doughnut to your community, which introduces the *four lenses* as a holistic thinking compass to explore local, global, social and ecological perspectives.











Read about the all the dimensions of the four lenses in this tool. You can also turn this into an interactive activity with the tool *Sparking Connections*.



Doughnut Unrolled: Dimensions of the four lenses

An overview of each of the dimensions of the four lenses on life





several months (





Create a **Community** Portrait of Place with anything from an introductory workshop to a deep ongoing process. This tool offers an introductory guide and you can read examples of this in practice on the following pages.





Doughnut Unrolled: Community Portrait of Place

A selection of participatory workshop approaches you can use to explore the four lenses for your place









Read how CIVIC SQUARE created a **Neighborhood Doughnut Portrait** in Ladywood in Birmingham, UK. Along the way they developed lots of tools you can use, that you can see on the following pages.





doughnuteconomics.org

Neighbourhood Doughnut Portrait Launch

We're excited to introduce you to the first Neighbourhood Doughnut Portrait, painted by many people together in Ladywood






several months (L

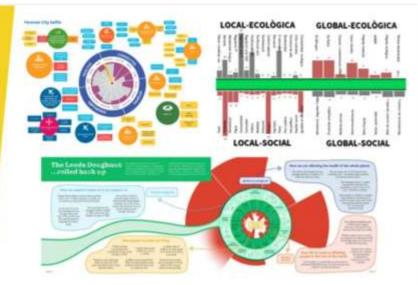




Build a Data Portrait of Place by gathering local data, targets, indicators and policies and mapping them to the four lenses. Time to connect the data-enthusiasts in your community!



Data Portrait of Place





doughnuteconomics.org

Doughnut Unrolled: Data Portrait of Place

A handbook of approaches for collecting targets and indicators across each of the four lenses for your place







Read how Leeds Doughnut Coalition created the Leeds Doughnut, which inspired CIVIC SQUARE's approach to their data work as part of their Neighborhood Doughnut Portrait.





Leeds Doughnut: one year on from launch

A summary of our journey since our launch event in April 2022







Read how Shibaura House community created a Data Portrait of their ward in Minato City, Tokyo, and how they shared this with their community as an exhibition.





Launching our Data Portrait as an exhibition

A platform for lots of conversations with people and expanding our network in Minato Ward









Explore a specific topic with the four lenses in a holistic and interconnected way, whether a community project, initiative, object, organisation, possibility or idea.





Doughnut Unrolled: Exploring a topic

A selection of approaches to explore a specific topic through the Four Lenses be it a policy, project or possibility







Read how Swannanoa Watershed Action Network (SWAN) explored their local bioregion using the four lenses and some of the tensions that emerge when thinking about how to do this with others.





Bringing Doughnut Economics to a Bioregion

How a a self-organizing network of individuals and local organizations is exploring a bioregion with the four lenses

